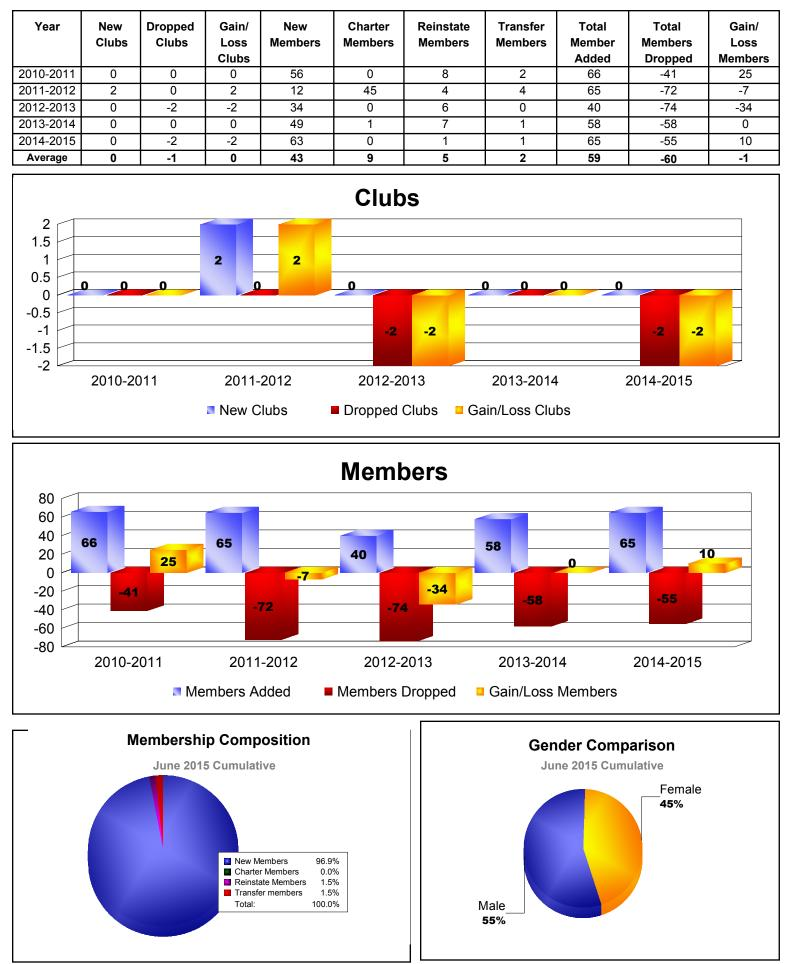
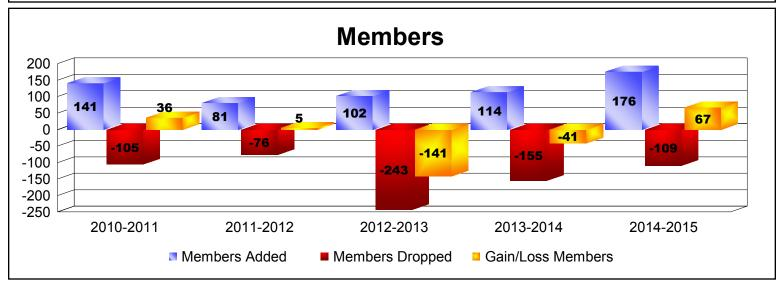
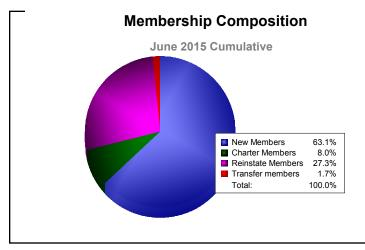
## **District 412 BOTSWANA**

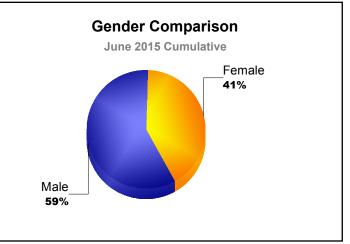


## **District 412 ZIMBABWE**

Year	New Clubs	Dropped Clubs	Gain/ Loss Clubs	New Members	Charter Members	Reinstate Members	Transfer Members	Total Member Added	Total Members Dropped	Gain/ Loss Members
2010-2011	2	0	2	85	52	1	3	141	-105	36
2011-2012	1	0	1	47	25	4	5	81	-76	5
2012-2013	1	-7	-6	78	22	0	2	102	-243	-141
2013-2014	1	-5	-4	52	22	37	3	114	-155	-41
2014-2015	0	0	0	111	14	48	3	176	-109	67
Average	1	-2	-1	75	27	18	3	123	-138	-15
0 -2 -4 -6	2 0	2				-6	-5	-4	0 0	
-8	2010-2011		2011-2012		2012-20	013	2013-2014		2014-2015	
New Clubs Dropped Clubs Gain/Loss Clubs										

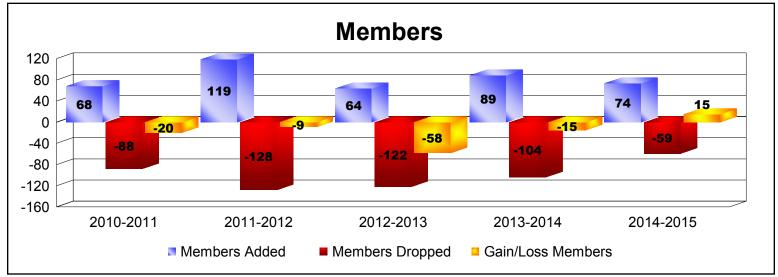


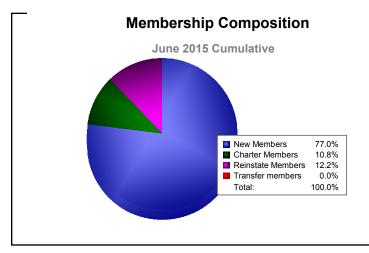


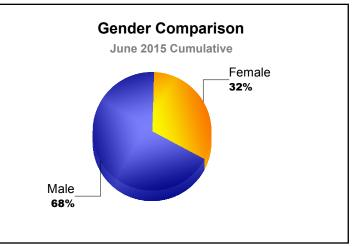


## **District 412 MALAWI**

Year	New Clubs	Dropped Clubs	Gain/ Loss Clubs	New Members	Charter Members	Reinstate Members	Transfer Members	Total Member Added	Total Members Dropped	Gain/ Loss Members
2010-2011	2	-5	-3	25	40	3	0	68	-88	-20
2011-2012	2	-4	-2	58	41	20	0	119	-128	-9
2012-2013	0	-5	-5	35	1	28	0	64	-122	-58
2013-2014	0	-4	-4	47	23	19	0	89	-104	-15
2014-2015	0	-2	-2	57	8	9	0	74	-59	15
Average	1	-4	-3	44	23	16	0	83	-100	-17
$\begin{array}{cccccccccccccccccccccccccccccccccccc$										
-5	2010-20	)11	2011-2012 New Clubs		2012-2013 Dropped Clubs G		2013-2014 ain/Loss Clubs		2014-2015	







## **District 412 MOZAMBIQUE**

